

CHRISTMAS PLANNER



Annana Come!

Hey there.

Thanks so much for purchasing our Christmas Planner. If you don't know us yet, we're Cat & Andrew, co-founders of millennialhomeowner.com. We created this planner to help you navigate the holiday season.

There are pages in here to help you brainstorm new holiday traditions, keep your holiday shopping on track, plan meals, and more.

We hope this helps make your home more festive and most importantly, more relaxed this holiday season. Thanks for being a part of the Millennial Homeowner family. We're glad to have you here.

Best wishes, Cat & Andrew







- Order your Christmas Cards if you send them out.
- Take out your holiday decorations and supplies.
- Assess what you have and decide if you need to order more wrapping paper, ribbons, lights, etc.
- Sit down and decide on a Christmas budget.
- Decide if you'll be traveling for the holidays or staying home. If traveling, book rental cars, flights, etc. as needed.







- Write out your December calendar with plans for socially distanced activities (like driving around to see holiday lights) and any other plans or goals you may have.
- Decorate your home for Christmas, put a wreath on your front door, and break out the Santa coffee cups.
- Set up your Christmas tree or go buy one.
- Put up your Advent calendar (if you celebrate) or Christmas countdown calendar.
- Make a plan for your pets if you're going out of town.







- You should have received your Christmas Card order by now. Start to address them and place stamps on them.
- Start to build your holiday meal plan and do an inventory of your pantry, so you don't have to run out and buy flour for a pie on Christmas Eve.
- Watch a Christmas move with your family.
- Try out your favorite Christmas cookie recipe (It's important to taste test before the big day.)
- Order the rest of your Christmas gifts to ensure they arrive on time.







- Plan a big grocery trip with all the supplies you need to make your favorite Christmas meals.
- Start wrapping gifts so it's not so overwhelming.
- Plan a Christmas activity with your family
- Shop for stocking stuffers (for some reason, I always forget those until the last minute!)
- Crank up the Christmas music and have a dance party in your kitchen.







- Deep clean your house from top to bottom so you don't have too many other chores this week.
- Finish wrapping gifts and put them under the tree.
- Double check your pantry and fridge inventory to see if you need to make one more trip to the grocery store.
- Start prepping meals a few days before.
- Think about what you want to have for breakfast on Christmas morning.
- Enjoy being with your family during this special season.






















SNACKS:



TOILETRIES:



CLEANING SUPPLIES:









M	SHOPPING
T	
W	
T	
F	
S	
S	
NOTES	





NAME	GIFT	PRICE





WILL	OUET	DOLLOUT WHERE	DUDGET	ACTUAL	WDADDED	CENT/MALLED
WHO	GIFT	BOUGHT WHERE	BUDGET	ACTUAL	WRAPPED	SENT/MAILED





WHO	ADDRESS	SENT	RECEIVED	NOTES





WH0	ADDRESS	SENT	RECEIVED	NOTES







Miracle on 34th Street
How the Grinch Stole Christmas
Charlie Brown Christmas
A Christmas Story
A Christmas Carol
Elf

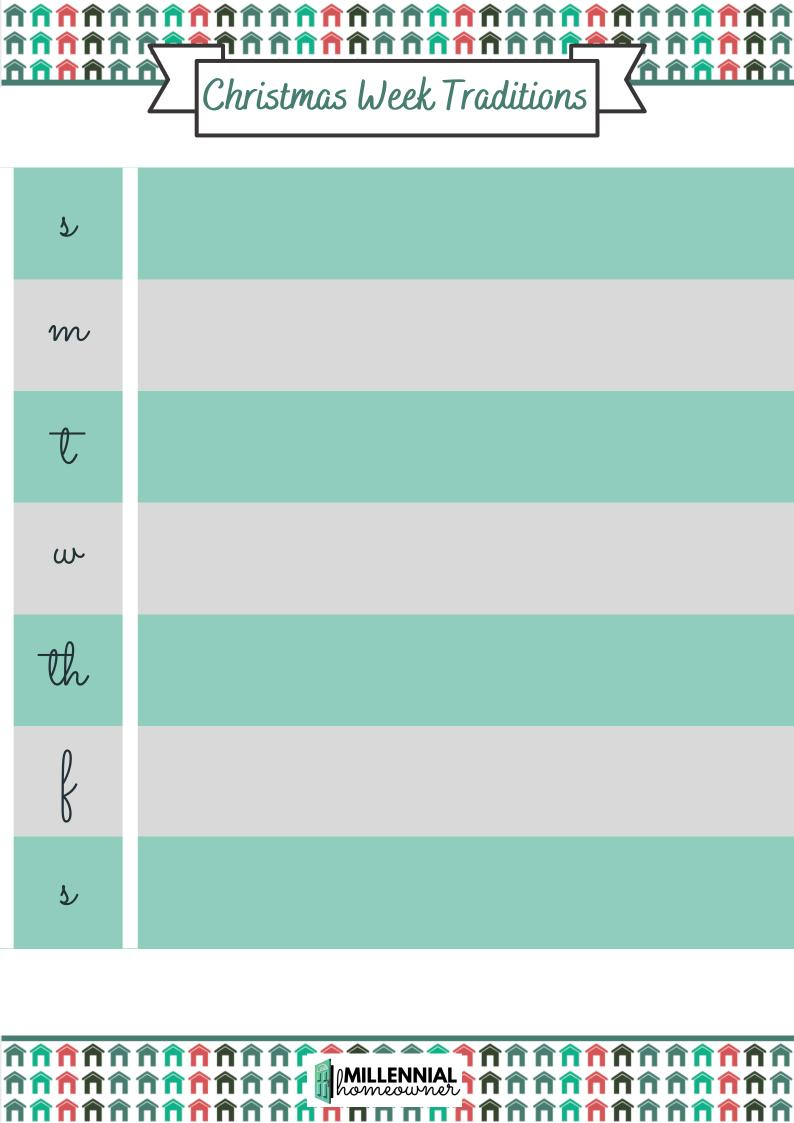
The Santa Clause
Muppet Christmas Carol
Mickey's Christmas Carol
Frosty The Snowman
Home Alone
Christmas Vacation
Rudolph
Polar Express
It's a Wonderful Life



Holiday Activities

Looking at Christmas Lights
Sledding
Ice Skating
Hot Chocolate by the fire
Reading Christmas books
Decorating the tree
Snowshoeing
Watching The Nutcracker
Zooming with Friends & Family
Baking Christmas cookies
Writing a letter to Santa
Christmas shopping













ACTIVITY	TIME	REPS
DAY 1		
DAY 2		
DAY 3		
DAY 4		
DAY 5		



Indoor Decorations

Kithcen Decorations	Living Room Decorations
Kids Room Decorations	Dining Room Decorations



Outdoor Decorations

Front Yard Decorations	Front Porch Decorations
Outdoor Lights	





_	
_	
_	
-	





Put marshmallows in the bathroom sink and pretend your elf is in a bubble bath!

Put your elves in tiny sleds and let them sled down a towel mountain.

Put your elves to sleep in a box of tissues.

Pretend your elves spent the night building an epic lego house.

Hang string across the living room and pretend your elves are on a zip line.

Put Christmas bows on a door and have your elf climb up them like a rock wall.



Christmas Eve Timeline

7:00 AM

8:00 AM

9:00 AM

10:00 AM

11:00 AM

12:00 PM

1:00 PM

2:00 PM

3:00 PM

4:00 PM

5:00 PM

6:00 PM

7:00 PM

8:00 PM

9:00 PM

10:00 PM

Christmas Day Timeline

7:00 AM

8:00 AM

9:00 AM

10:00 AM

11:00 AM

12:00 PM

1:00 PM

2:00 PM

3:00 PM

4:00 PM

5:00 PM

6:00 PM

7:00 PM

8:00 PM


9:00 PM

10:00 PM



CLOTHES:	SHOES:







Sunday	Monday	Tuesday	Wednesday	Thursday	Friday	Saturday



Monday	Tuesday	Wednesday	Thursday	Friday	Saturday
	Monday	Monday Tuesday Interpretation of the second of the seco	Monday Tuesday Wednesday	Monday Tuesday Wednesday Thursday	Monday Tuesday Wednesday Thursday Friday



Sunday	Monday	Tuesday	Wednesday	Thursday	Friday	Saturday
l						
l						



Christmas Wish List





A Letter for Santa

Dear	Dear Santa Claus,													

With gratitude,




Gratitude

This	holiday	season,	l'm	thankful	for:

		-	-		-	-	-	-	-	-	-	-	-	-	-	-

Goals and dreams I achieved this year:

What I'm looking forward to next year:





Thank you for being a part of our community.

We're so glad you're here.

Andrew & Cat

